Interim Balance Sheets (Consolidated)

	(Thousands of yen)	
	July 31, 2007	January 31, 2007
<assets></assets>		
Current assets	17,429,996	17,342,628
Cash and time deposits	3,555,389	4,079,299
Notes and accounts receivable – trade	8,791,892	9,047,182
Marketable securites	485,306	115,510
Inventories	3,146,814	2,965,068
Other	1,478,167	1,151,934
Allowance for doubtful accounts	(27,572)	(16,366)
Fixed assets	14,237,806	14,075,811
Property, plant and equipment	7,625,091	7,412,115
Buildings and structures	4,494,138	4,462,532
Land	2,583,496	2,512,896
Other	547,457	436,686
Intangible fixed assets	1,365,392	854,510
Investments and other assets	5,247,323	5,809,185
Investments in securities	2,144,532	2,332,650
Deferred tax assets	1,510,456	1,524,857
Other	1,890,704	2,078,850
Allowance for doubtful accounts	(298,370)	(127,173)
Total assets	31,667,803	31,418,439

	July 31, 2007	January 31, 2007
<liabilities></liabilities>		
Current liabilities	6,298,742	6,180,576
Accounts payable – trade	2,618,581	2,677,794
Short-term borrowings	486,724	669,516
Accrued income taxes	487,732	899,527
Accrued bonuses	501,035	445,376
Accrued directors' and corporate auditors' bonuses	28,300	55,900
Other	2,176,368	1,432,461
Long-term liabilities	2,594,576	2,646,144
Long-term borrowings	211,819	146,097
Accrued severance indemnities	1,853,894	1,834,478
Allowance for directors' and corporate auditors' retirement benefits	528,862	451,153
Other	_	214,415
Total liabilities	8,893,318	8,826,721
<net assets=""></net>		
Shareholders' equity	21,996,476	21,709,983
Common stock	6,586,000	6,586,000
Capital surplus	6,415,030	6,415,030
Retained earnings	10,445,377	10,158,884
Treasury stock	(1,449,931)	(1,449,931)
Valuation and translation adjustments, etc	140,690	334,044
Net unrealized gains on other securities	131,647	333,073
Foreign currency translation adjustments	9,043	971
Minority interests	637,318	547,690
Total net assets	22,774,485	22,591,718
Total liabilities and net assets	31,667,803	31,418,439

(Thousands of yen)



(Notes) Accumulated depreciation on property, plant and equipment 5,014,128



4.923.557





Interim Financial Statements (Consolidated)

Interim Statements of Operations (Consolidated)

Six months ended July 31

		(Thousands of yen
	2007	2006
Net sales	25,592,903	24,384,992
Cost of sales	20,588,181	19,825,137
Gross profit	5,004,721	4,559,854
Selling, general and administrative expenses	3,747,204	3,316,025
Operating income	1,257,517	1,243,828
Other income	119,723	132,542
Other expenses	108,172	37,711
Ordinary income	1,269,068	1,338,659
Extraordinary income	50,465	148,275
Extraordinary losses	260,416	46,235
Income before income taxes	1,059,117	1,440,699
Income taxes	419,706	552,600
Deferred income taxes	56,454	89,295
Minority interests in net income	40,102	31,638
Net income	542,853	767,164

Interim Statements of Cash Flows (Consolidated) Six months ended July 31 (Thousands of yen)

2007 2006 949,649 (466, 281)

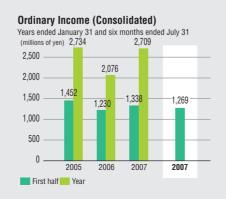
Cash flows from operating activities Cash flows from investing activities (1,039,933)(270, 322)Cash flows from financing activities (500,214)(353,496)Effect of exchange rate changes on 2,968 (136)cash and cash equivalents Net decrease in cash and cash (1,090,236)(587,530)equivalents Cash and cash equivalents at 4,071,299 5,432,789 beginning of period Cash and cash equivalents at end of

the interim period

3,483,769

4,342,553







Interim Statement of Changes in Net Assets (Consolidated) Six months ended July 31, 2007

(Thousands of yen)

	Shareholders' equity				
	Common stock	Capital surplus	Retained earnings	Treasury stock	Total shareholders' equity
Balance as of January 31, 2007	6,586,000	6,415,030	10,158,884	(1,449,931)	21,709,983
Changes during the interim term					
Dividends			(256,361)		(256,361)
Net income			542,853		542,853
Net changes of items other than shareholders' equity during the interim term					_
Total changes during the interim term	_	_	286,492	_	286,492
Balance as of July 31, 2007	6,586,000	6,415,030	10,445,377	(1,449,931)	21,996,476

	Valuation and translation adjustments			NATion and the c	
	Net unrealized gains on other securities	Foreign currency translation adjustments	Total valuation and translation adjustments	Minority interests	Total net assets
Balance as of January 31, 2007	333,073	971	334,044	547,690	22,591,718
Changes during the interim term					
Dividends			_	<u> </u>	(256,361)
Net income			<u> </u>		542,853
Net changes of items other than shareholders' equity during the interim term	(201,425)	8,072	(193,353)	89,627	(103,726)
Total changes during the interim term	(201,425)	8,072	(193,353)	89,627	182,766
Balance as of July 31, 2007	131,647	9,043	140,690	637,318	22,774,485

Interim Balance Sheets (Non-Consolidated)

Interim Statements of Operations (Non-Consolidated)

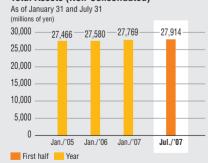
Six months en	ded July 31	l
---------------	-------------	---

(T	hous	ande	∩f	van

		(Thousands of yen
	July 31, 2007	January 31, 2007
<assets></assets>		
Current assets	12,664,228	12,774,199
Fixed assets	15,249,867	14,995,793
Property, plant and equipment	6,898,436	6,809,505
Intangible fixed assets	526,276	409,788
Investments and other assets	7,825,154	7,776,499
Total assets	27,914,096	27,769,993
<liabilities></liabilities>		
Current liabilities	4,251,914	4,017,925
Long-term liabilities	1,524,895	1,676,887
Total liabilities	5,776,809	5,694,813
<net assets=""></net>		
Shareholders' equity	22,012,665	21,759,340
Common stock	6,586,000	6,586,000
Capital surplus	6,415,030	6,415,030
Retained earnings	10,461,566	10,208,242
Treasury stock	(1,449,931)	(1,449,931)
Valuation and translation adjustments	124,621	315,839
Total net assets	22,137,286	22,075,180
Total liabilities and net assets	27,914,096	27,769,993
(Notes) Accumulated depreciation on property, plant a	nd equipment 4,661,238	4,579,407

		(Thousands of yen)
	2007	2006
Net sales	17,714,756	16,182,037
Cost of sales	14,264,811	13,072,790
Gross profit	3,449,944	3,109,246
Selling, general and administrative expenses	2,456,504	2,152,409
Operating income	993,440	956,837
Other income	127,529	272,657
Other expenses	8,938	30,547
Ordinary income	1,112,031	1,198,947
Extraordinary income	_	147,783
Extraordinary losses	255,462	7,774
Income before income taxes	856,569	1,338,957
Income taxes	266,341	445,126
Deferred income taxes	80,542	101,845
Net income	509,685	791,985

Total Assets (Non-Consolidated)



Net Sales (Non-Consolidated)



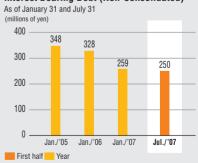
Net Assets (Non-Consolidated)



Ordinary Income (Non-Consolidated)



Interest Bearing Debt (Non-Consolidated)



Net Income (Non-Consolidated)



Interim Statement of Changes in Net Assets (Non-Consolidated) Six months ended July 31, 2007

(Thousands of yen)

	Shareholders' equity				
	Common stock	Capital surplus	Retained earnings	Treasury stock	Total shareholders' equity
Balance as of January 31, 2007	6,586,000	6,415,030	10,208,242	(1,449,931)	21,759,340
Changes during the interim term					
Dividends			(256,361)		(256,361)
Net income		*	509,685		509,685
Net changes of items other than shareholders' equity during the interim term					_
Total changes during the interim term	_	_	253,324	_	253,324
Balance as of July 31, 2007	6,586,000	6,415,030	10,461,566	(1,449,931)	22,012,665

	Valuation and trans		
	Net unrealized gains on other securities	Total valuation and translation adjustments	Total net assets
Balance as of January 31, 2007	315,839	315,839	22,075,180
Changes during the interim term			
Dividends		_	(256,361)
Net income		_	509,685
Net changes of items other than shareholders' equity during the interim term	(191,218)	(191,218)	(191,218)
Total changes during the interim term	(191,218)	(191,218)	62,106
Balance as of July 31, 2007	124,621	124,621	22,137,286